Journal of Universal Computer Science, vol. 20, no. 15 (2014), 2054-2067 submitted: 15/1/14, accepted: 30/9/14, appeared: 28/12/14 © J.UCS

A "Mobile Virtual Lab" for Supporting Engineering Curricula

Francesco Colace (DIEM - Università degli Studi di Salerno, Fisciano, Salerno, Italy fcolace@unisa.it)

Massimo De Santo

(DIEM – Università degli Studi di Salerno, Fisciano, Salerno, Italy desanto@unisa.it)

Luca Greco

(DIIN – Università degli Studi di Salerno, Fisciano, Salerno, Italy lgreco@unisa.it)

Abstract: E-Learning is offering new approaches and opportunities in the field of education above all in the sector of the virtual laboratories. The opportunity to interact with the real instruments that are in a lab represents an effective way for the implementation of a teaching approach oriented to a problem solving strategy. The wide diffusion of mobile devices (smartphones and tablets) makes this approach more effective and appealing for the students. In this paper we introduce Jini Technologies to design and implement a distributed architecture for a mobile virtual lab for supporting the activities of an Electronic Measurement Course. The aim of this environment is offering to the students the opportunity to experiment a real interaction with the laboratory's instruments everywhere and every time by the use of mobile devices. A prototype of the architecture and its services will be discussed and an evaluation campaign will be showed.

Keywords: m-Learning, Virtual Lab, Trial and Error approach, Distributed Systems Categories: H.1, H.5, L.5

1 Introduction

Thanks to the technological improvements of the last years, above all in the field of Web Based Services, distance education is an effective approach for supporting the traditional formative processes. E-Learning platforms and services achieve a very high quality level and can integrate the traditional learning and teaching processes [Colace, 03][Regueras, 09][Gaudioso, 09] with novel approaches and services [Colace, 10][Chtouki, 10]. In particular, there are some services oriented to implement the pedagogical approach of a laboratory [Khot, 11] [Choppella, 11] [Alexiadis, 13] [Fraile, 13]. In general, these frameworks aim to reproduce an emulation or simulation of typical educative processes of a laboratory but do not offer a real and effective interaction with the laboratory's instruments. This kind of problem penalizes strongly distance learning environments that cannot reproduce a real "trial-and-error" methodology. On the other hand, there is a real interest in virtual lab development: in fact education center with a great number of students have to

introduce and manage a huge number of labs and instruments for a long time: it could be really expensive and many technicians have to be involved in the management process. The opportunity to offer remote labs' sessions to the students can reduce the management costs and introduce a more effective and rational use of a laboratory [Poindexter, 99]. In this way, the laboratory can be used anytime from students according to well-defined usage policies. The wide diffusion of the World Wide Web and Java language allowed a simple management and control by remote of laboratories' instruments [Cristaldi, 99][Spoedler, 99][Dricot, 01]. Departing from these considerations, the main aim of this paper is the introduction of a distributed environment for supporting the main activities of a laboratory for electronic measurement. The proposed distributed framework, named offers services to teachers and students for living real laboratory experiences according "trial and error" and "problem solving" approaches. In particular, this "Virtual Lab" can be accessed by the use of mobile devices as smartphones and tablets. The graphic user interfaces and, more in general, the system architecture has been developed keeping in mind the constraints of mobile environments, as Android and Windows Mobile. For the development of this kind of framework the design phase is capital: all the actors of the system and their services have to be defined. From a technological point of view, for the implementation of the system Java and Jini technologies have been adopted, while mobile apps, capable to interface with the server side applications, have been developed. Why Java? Java allows the implementation of a multiplatform, secure and distributed framework as a Virtual Lab. The adoption of the Jini technologies solves the management of the various services displaced on different hosts in various nets and of laboratories instruments [Keith] and allows the easy integration with the mobile technologies. In the proposed environment, the "service" points out both electronic devices and software applications. Such services do not offer only the possibility to interact remotely with the instruments but create, by the use of interfaces and technologies, educational and pedagogic mechanisms that characterize the learning processes in a laboratory [Vilar-Zafra, 12]. In this paper we will describe in details the proposed architecture, the implemented services and the results obtained by the use of this framework. The paper is organized in the following sections: in section 2 and 3 we will give a brief description of the proposed architecture and its main features. In section 4 we will describe some implemented services. In section 5 some experimental results will be showed. The conclusion section will close this paper.

2 A Virtual Lab Based on a JINI Framework

The first step of annotation is an automatic shot detection tool that recognizes dissolves and fades to detect scene cuts. A couple of key frames for each shot are used to represent the content of each shot. Content description in form of meta-data can be added to each shot by selecting entries from the tree view. The entries are described in MPEG-7 and can be loaded from a separate file to use customized lexicons. Each shot can interactively be annotated with object descriptions, event descriptions, other lexicon sets and own keywords. Finally the annotated video description is saved as MPEG-7 XML file. A lexicon is an MPEG-7 based definition of application dependent description components that has no standardised format. In the last years

the architectures of the informative systems are evolved from a centralized schema to a distributed model, supporting in this way decentralization and cooperation. The reasons for the crisis of the centralized model are numerous. Those principals are based on the collapse of the prices of hardware tools, the distributed system's continuity and quality of the service in comparison to the centralized ones and the greater reliability of the net infrastructures [Couloris, 94] [Goscinski, 93] [Mullender, 93] [Colace 11] [Colace 14]. The huge development of mobile devices has increased the request of distributed environment with portable services. The designing of a system with these characteristics asks for the resolution of various problems like for example the choice of communication protocols and the general synchronization of each component that are in the framework. An effective approach to the distributed system can be the adoption of software framework as a middleware, a software bus that can implement a virtual channel and manage different services physically displaced on different hosts. The wrapping mechanisms, commonly offered by middleware, allow exploiting legacy applications and the gradual passage from old to new architectures. In this paper the Jini framework has been exploited as middleware. Jini is a general framework for the distributed environment and its main aim is the implementation of a plug and play network [Jini]. The main entities of a Jini system are the services, the lookup service and the services clients. In Jini a service can be both a real device both a software service. In fact in the Jini framework every device (as a scanner, a printer, a cellular telephone, a DVD and also a toaster) or a software application is a service and its interface explains what can be done with it. Jini can realize a "spontaneous networking": a set of distributed services that can change in dynamic way. The most important service, in a Jini system, is called "Lookup service". The main aim of this service is to keep track of all the enjoyable services in a Jini community, and has an essential role in the search of the services that are inside in the same community. In this way if someone wants to make available a service must simple register the proxy service in the lookup service. This registration phase is called "join of the service" in the network. In this way a client can simply ask for a service to the lookup service and choose among those available. Clients can use Jini services through objects called Java proxies. We can imagine a proxy of the service as a driver that resides inside the service itself. The opportunity to download the proxy of a service is the key idea of Jini framework: in this way electronic devices can be used without the installation of their drivers. This feature will be very important in the designing of the distributed laboratory because in this way the various laboratory instruments can be used by the students downloading only its service proxy. The proxy of a service communicates through the network with a "back-end" code written by the service supplier. This code allows the communication, with a protocol established by the supplier of the service, between the proxy of the service and the same service. The proxy can be an RMI stub that enables the communication with the back-end of the service implemented by a remote object. In such case, the process of elaboration, related to the execution of the remote methods, is performed on the server of the service. The choice to realize the proxy as a stub RMI can be useful when the service is purely hardware as a measurement instrument. In this case user can send a command to the instrument invoking a remote method on the proxy, but the real execution will happen on the server of the service that, in this case could be the same tool. Another very important concept, in a Jini environment, is the group: a Jini group

2056

assembles some services that can cooperate in order to resolve a specified assignment. The set of join, lookup and discovery protocols provides the necessary infrastructure to the federation of Jini services but this is not enough to guarantee its effectiveness. To such purpose Jini introduces a further software level allowing the construction of a distributed system stable and able to recover failures. This new software level is constituted by the following concepts: Leasing, Remote events and Transactions. The Jini leasing process grants in loan, for a well-defined period, a service to a user. In this way Jini forces who asked for a service and still wants to use it, after the end of the loan period, to request a renew. This policy of resource's administration avoids deadlock processes. The lease concept makes a Jini federation stronger because bad functioning of some system services or client cannot compromise the stability of the whole community. Moreover Jini technology makes available some mechanisms of notification of remote events. Lookup service implements the mechanism of the remote events and can notify to the interested parts the addition, the disappearance or the change of the state of various Jini services. Finally transactions mechanism gathers a whole connected application in such way only if all the tasks are completed the states of all involved application change. So at the end of a transaction the system can know with certainty the real state of applications. In a distributed environment the transactions mechanism resolves the problem of a partial failure of an operations subset. The transaction Jini mechanism guarantees the four essential ownerships of the transactions: atomicity, consistence, isolation, durability. A transaction manager works as supervisor on the result of these operations, notifying to the entities that have recorded such operations the result of the transaction. If the transaction doesn't succeed, it will have to be repeated. In the next section more details about the architecture will be furnished. By the use of a Jini based approach the integration of the mobile devices in the system is not complex. The user can use a normal browser for the interaction with the various services. In particular, the computational load is on the server side while the client has only to show the graphic interfaces. For the Android world an app has been developed. In the next section more detail about the architecture of the proposed framework and its services.

3 Semantic based Retrieval using Meta data

In this section of the paper the architecture of the distributed environment will be describe. In the designing phase of the architecture we have followed these logical steps:

- To analyse the problem of the distance learning process paying particular attention to virtual lab and to individualise the system specifications
- To define the actors in the environment
- To define a modular structure for the environment
- To identify the principal classes (and them interactions) necessary to the implementation of the use cases
- To implement the use cases

2058 Colace F., De Santo M., Greco L.: A "Mobile Virtual Lab" ...

The first phase of the project has brought us to individualize the basic functionalities that the system had to offer and the actors that would use the system. From the point of view of the actors of the system we identified three typologies of actors:

- User
- Administrator
- Group Administrator

For each of these actors we have identified the interest use cases depicted in figure 1:

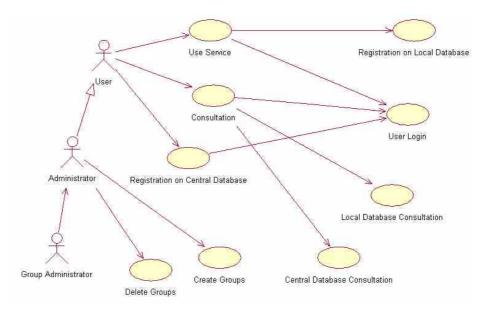


Figure 1: Use Case Diagram for the proposed Virtual Lab

We have identified for the user actor three client sessions:

- "Use service" session: the user, after a logon procedure, can access the list of the services available for his profile. In practice this use case is composed of three phases: the choice of a server for the acquisition of the service, the real choice of the service and the use of the same.
- "Registration on a central database" session: the user on the basis of his profile is able to manage the information storing them on a central database
- "Consultation" session: it allows the consumer to consult, in base to his/her profile, the stored data

2059

Besides the user actor, that contains inside teacher and student profiles, the system foresees the presence of other two typologies of user: the administrator and the group administrator. Such figures manage the groups and the belonging consumers to the various groups. After this analysis phase, it was possible to define the software modules that must compose the system architecture. With the term module we intend the whole software components used for the construction of a precise part and functionality of the system. In general the design choice of a modular architecture allows the reduction of the planning complexity and the opportunity to replace or introduce some modules without repercussions on the entire system. The virtual lab has been projected thinking about three fundamental modules:

- The services module
- The authentication module
- The communication module

In order to better understanding and explaining the architecture of the system it is opportune to describe in the next paragraphs in detail the various modules.

3.1 The Service Module

All the software components, that allow realizing the enjoyable services in the system and the distribution of such services, belong to this module. In the system there are two types of software components: groups and services. Groups can store and furnish services. In practice they represent the access point to the system from which it is possible to use services. We can imagine groups as special servers that are able to distribute services to authorized users. In our architecture only the group administrator and administrator can create, manage and delete groups. In general inside the system we can have N groups and m available services. From the point of view of the implementation the group concept coincides with the same one defined in the Jini framework: in fact our group concept matches with the lookup service implemented in Jini. So our idea is to associate to various lookup service groups. In this way services can record themselves in their reference groups using the join Jini protocol. For such motive every service must have in its structure a software module that records the proxy of the service inside the lookup service. We defined this software module as "service server". Besides every service is characterized by the presence of some attributes that associate descriptive information to the same service allowing a policy management. The client after the download of the service can invoke really such method.

3.2 The authentication module

This module aims to manage the resources access policy in the environment. It allows the consumers to gain access to the authorized groups and services. In the system a database, managed by the system administrator, contains user profiles composed by the following parameters:

[Username] [Password] [Group] [ServiceLevel] [StoreLevel] [DocViewLevel]

Similar parameters define services and groups profiles. In the group parameter we define, in fact, a group names while numerical values, that countersign the level of the services and interaction with the database of the contents, are associated to the remainders parameters. These numerical values define the access level of every service and define users that can use them. The parameter [StoreLevel] discriminates what documents can be filled in the group database by user. The parameter [DocViewLevel] defines the documents stored in the central database that user can read.

3.3 The communication module

This module is a software layer allowing the communication among client and server processes displaced on different JVM. As previously said the logical phases that characterize the use process of service from a client can be so schematized:

- Client connection to the system
- Search of the groups to which the consumer has the right to enter for the use of the services
- Search of the services inside an accessible group selected by the consumer
- Selection of a service
- The service proxy download
- The start of the service

The communication module supports all the previously depicted phases.

4 The Developed Services

In this section we describe in details some services designed and introduced in the environment. For this first prototype we have designed services that aim to help teacher and students in the laboratory practice of Electrical and Electronics Measurements course of engineering faculty of University of Salerno. Many students attend this course and so it is very difficult to offer enough laboratory practices. In fact there are not many instruments and so students must wait long time before using them. Some services that can be used by remote in any moment need. So we have implemented a Group called "Measurements Group" where services can register themselves. In the next section we will explain the details of various services.

4.1 The basic services

The basic services, implemented for the environment, allow simple interactions of the students with remote tools that are present in a measures laboratory. For the realization of the virtual lab prototype we have selected tools type 488.2 connected to a computer through an IEEE-488 bus. The services have to allow the student to interact with the basic functionalities offered by the instruments. In the realization of this type of service a first and serious problem is to regulate the accesses to the various instruments.

Obviously we want avoid the contemporary access to the same resource from two or more students in order to avoid trouble interferences. So we implemented a special service, not available to the students, that manages, in automatic way, communications with the bus 488. In other words we implemented the communication module previously described. We denominated this service ServerBus "service". The other services must use this one in order to communicate with the various tools. From an architectural point of view the only service that has to be present on the computer physically linked with the bus IEEE-488 is the ServerBus, while all the other services can be distributed on different computers. This architectural organization balances the load on the entire environment and in particular on the computer where the 488 card is situated improving the performances of the same one. As previously said we implemented some services that allow the students access to the basic functionalities of the instruments. In this paper we will explain in detail Fluke45 service that manages the interaction between students and the Fluke45 multimeter instrument.

4.2 The Fluke45 service

The FLUKE 45 is a five digits multimeter with two displays and sixteen different measure typology. This instrument is a multipurpose instrument and can effect measures of tension and current (middle value and TRMS), of resistance and of frequency. It can also verify the functionality and the characteristics of semiconductor diodes. The two displays can contemporarily measure two different parameters of the same signal and visualize the obtained measures. By remote (not only from the same LAN but also using a modem connection) student, using this service, can train himself with the tool and its measure configurations. Students can use the service through a web browser and in the same web page can also download handbook or support contents that describe in more details the experience of laboratory. As previously said the Fluke45 service doesn't physically have to be present on the computer connected to the bus and so to the instrument, but it must use ServerBus service to access to the multimeter. As the entire environment services also the Fluke45 service has a well-defined structure constituted by the followings modules:

- Registration module
- Leasing management module
- Proxy
- Back-End process

A further module, called ServerBus Module, is added to the general structure in order to manage the communication with the service ServerBus. The registration service phases in the system follow the scheme described in figure 2:

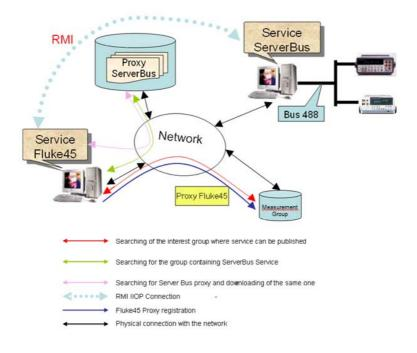


Figure 2: Fluke 45 service registration phase

As previously said more students could have unloaded the proxy of the service and therefore contemporarily to ask for the access to the same service. This case could bring to incongruous situations. We introduce inside the system a queue manager that can manage the access of the students to the service. So student must verify the service availability (free or busy) before using it. If the service is free user can block and use it. The queue is managed with the FIFO (First In First Out) rule. In order to avoid the permanent block of the service every consumer can use the service only for a welldefined time period. When the assigned time expires student can renew the use of service or leave the control of the same one. The implementation of this mechanism is based on leasing concept offered by Jini technology. Obviously we must also guarantee that the instruments that share the same bus IEEE-4888 don't contemporarily try to communicate on the bus. The services have methods that allow communicating to the other interested services the occupation of the bus. Obviously after the end of the operation the service launches a signal that communicates the release of the bus. The generic consumer, after the authentication phase to the interest group, can unload the proxy of the service and finally use it.

Fluke45 service offers to the students a friendly graphic interface that faithfully reproduces the panel of the tool. This interface is showed in the figure 3.

2062



Figure 3: Real instrument and the virtual graphic interface offered to the students by Fluke45 Service

In the virtual panel two additional buttons are present: the lock and unlock buttons. They allow to block or to leave the control of the instruments accord with the philosophy described in precedence. The virtual interface is composed of two main panels called display and control. The display panel represents the panel of visualization of the tool and show all the results of the effected measures, the instrument state and the address of the tool on the 488 bus. The control panel, instead, represents the Fluke45 push-button panel and with it the student can actually send commands to the remote instrument. With this type of service student can remotely reproduce the same experiences that he would have conducted in the laboratory. In fact Fluke 45 service allows a total control of the instrument and of its functionalities. In this way students can easily understand the philosophy of the experiment in which the instrument is inserted. In order to exploit all the potentialities of the 488 bus and to make the experience of laboratory from remote closer to real one, we created another service called trigger. With this service students can effect synchronized measurements between various involved instruments. This service use and synchronize various services sending opportune signals to all the instruments involved in the experience of laboratory. The service offers a simple interface where students can choose the address of instruments, and so of the services, that want to control. After this choice students can interact in the same time with the selected services and instruments. Such functionality has numerous applications as for example the measurement of the tension for every phase of a tri-phase system.

5 Experimental Results

In our experimentation we have considered two edition of the same course: Introduction to Electronic Measurement. The first edition has been held in the 2012 while the second one has been held in the 2013. The first course, about 80 students, has been given according to a traditional approach while the second one, about 100 students, has been given according to a blended approach. We started the course and the end of each topic an exercise laboratory has been proposed. The class has been divided in two groups: the first one, composed by 49 students and named blue group, used a traditional approach while the other one, composed by 48 students and named red group, used the virtual lab for the exercise. At the end of each exercise a test has been submitted for measuring the average knowledge level gained by the two groups. A final test has been submitted and the results obtained by the two groups in the course of 2013 have been compared with the other ones obtained in the course of 2012.

The obtained results are depicted in figure 4 and 5.

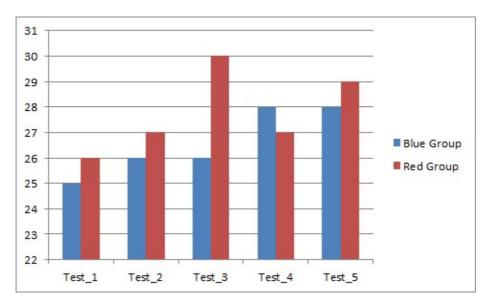


Figure 4: Test: Obtained Average Results in the range 0 (lower mark) – 30 (higher mark)

As we can see the obtained results show as the Virtual Lab allows an effective formative approach and indeed increases the students' knowledge level. Also the analysis of the questionnaire about the laboratory experiences is interesting. It was designed according to the Likert Scale and the main results obtained can be so summarized: in general the blue group is quite satisfied by the laboratory experience, but about the 80% of the students of this group complains about the loss of time to support the laboratory exercises. Another problem detected by the group is the impossibility of being able to repeat the experience in the laboratory experiences and appreciated the opportunity to practice at any time of the day also if some students of the red group, about the 10%, underlined that they preferred to have real contact with the instruments.

2064

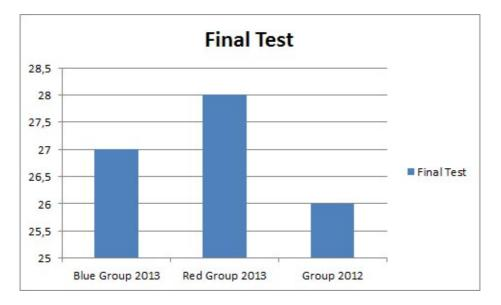


Figure 5: Final Test: Obtained Average Results in the range 0 (lower mark) – 30 (higher mark)

6 Conclusions

In this paper we have described a distributed environment called SimBAD. This multipurpose distributed environment aims to offer services to various clients. Services belong to various groups that support a precise class of user. Firstly we designed our architecture keeping in mind the main characteristics of a distributed environment. In this phase we used a description language in order to describe the various use case, sequence diagram and communication protocols. After this first phase we designed a group and services to support the course of Electrical and Electronics Measurements. The real aim of these services is to support students in laboratory experience. In particular they allow to control and interact with remote measure instruments and through these services teachers can prepare laboratory experiments. Students through these services can interact with instruments as if they were in a real lab. These services, in fact, reproduce the typical pedagogical approach of laboratory experiment: the "trialand-error" approach. In this way students can have their laboratory experiments also from their homes. These services allow, also, a better management of laboratory instruments and an increase of activity hours of laboratory. The used technology (Java and Jini) guarantees the portability of services. At present the described prototype of SimBAD environment is under test: about fifty students of Electrical and Electronics Measurements course use our tool to have their laboratory experiments. The future developments of our environment can be summarized in the following steps. At the first we aim to implement new services and groups. We are designing services, for measurement group, able to control VXI instruments. Obviously these new services

2066 Colace F., De Santo M., Greco L.: A "Mobile Virtual Lab" ...

must communicate with the existing ones. We are implementing also new groups and new services for other courses.

References

[Alexiadis, 13] Alexiadis, D.S.; Mitianoudis, N., MASTERS: A Virtual Lab on Multimedia Systems for Telecommunications, Medical, and Remote Sensing Applications, Education, IEEE Transactions on Volume: 56, Issue: 2, 2013, Page(s): 227 – 234

[Choppella, 11] Choppella, V., Brahmajosyula, V.K., Vutpala, M., Kole, S., Process Models for Virtual Lab Development, Deployment and Distribution, Technology for Education (T4E), 2011 IEEE International Conference on, 2011, Page(s): 293 - 294

[Chtouki, 10] Chtouki, Y., Harroud, H., Elkhalidi, M., Samir, B., A service composition framework for providing e-Learning services, Information Technology Based Higher Education and Training (ITHET), 2010 9th International Conference on , 2010, Page(s): 219 - 225

[Colace, 03] F. Colace, M. De Santo, M. Vento, Evaluating On-Line Learning Platforms: Case Study, Proceedings of HICSS36 conference, IEEE Press USA, 2003

[Colace, 10] Colace, F., De Santo, M., Ontology for E-Learning: A Bayesian Approach, Education, IEEE Transactions on, Volume: 53, Issue: 2, 2010, Page(s): 223 – 233

[Colace, 11] Shi-Kuo Chang, Francesco Colace, Lei Zhao, Yao Sun: Processing Continuous Queries on Sensor-Based Multimedia Data Streams by Multimedia Dependency Analysis and Ontological Filtering. International Journal of Software Engineering and Knowledge Engineering 21(8): 1169-1208 (2011)

[Colace, 14] Francesco Colace, Massimo De Santo, Luca Greco, Paolo Napoletano: Text classification using a few labeled examples. Computers in Human Behavior 30: 689-697 (2014)

[Couloris, 94] G. Coulouris, J. Dollimore, T. Kindberg, Distributed Systems, Concepts and Design", Addison Wesley, 1994

[Cristaldi, 99] L. Cristaldi, A. Ferrero, V. Piuri, Programmable instruments, virtual instruments, and distribuited measurement systems: What is really useful, innovative, and technically sound, IEEE Instrum. Meas. Mag., vol 2, Page(s): 20-27, 1999

[Dricot, 01] J. M. Dricot, Ph. De Donker, M. Dierickx, F. Grenez, H. Bersini, Development of Distributed Self-adaptive Instrumentation Networks Using Jini technology, IEEE Intern. Works. On Virt. Int. Meas. Sys., Budapest, Hungary May 19-20 2001

[Fraile, 13] Fraile-Ardanuy, J., Garcia-Gutierrez, P.A., Gordillo-Iracheta, C., Maroto-Reques, J., Development of an Integrated Virtual-Remote Lab for Teaching Induction Motor Starting Methods, Tecnologias del Aprendizaje, IEEE Revista Iberoamericana de, Volume: 8, Issue: 2, Publication Year: 2013, Page(s): 77-81

[Gaudioso, 09] Gaudioso, E., Hernandez-del-Olmo, F., Montero, M., Enhancing E-Learning Through Teacher Support: Two Experiences, Education, IEEE Transactions on Volume: 52, Issue: 1, 2009, Page(s): 109-115

[Goscinski, 93] A. Goscinski, Distributed Operating Systems, the Logical Design, Addison Wesley, 1993

[Jini] Jini Sun Homepage: http://www.sun.com/jini/index.html

[Keith] W. Keith Edwards, "Core Jini 1.1 Beta Specification", Prentice-Hall

[Khot, 11] Khot, R.A., Choppella, V., DISCOVIR: A Framework for Designing Interfaces and Structuring Content for Virtual Labs Technology for Education (T4E), 2011 IEEE International Conference on, 2011, Page(s): 121 - 127

[Mullender, 93] S. Mullender, Distributed Systems, Addison Wesley, 1993

[Spoedler, 99] H.J.W. Spoedler, Virtual instruments and virtual environments, IEEE Instrum. Meas. Mag., vol 2, Page(s): 14-19, 1999

[Poindexter, 99] S.E. Poindexter B.S. Heck, Using the Web in your courses: What can you do? What should you do?, IEEE Contr. Syst. Mag., Vol 19, pp 83-92, 1999

[Regueras, 09] Regueras, L.M., Verdú, E., Munoz, M.F., Perez, M.A., de Castro, J.P., Verdú, M.J., Effects of Competitive E-Learning Tools on Higher Education Students: A Case Study, Education, IEEE Transactions on Volume: 52, Issue: 2, 2009, Page(s): 279-285

[Vilar-Zafra, 12] Villar-Zafra, A.; Zarza-Sanchez, S.; Lazaro-Villa, J.A.; Fernandez-Canti, R.M., Multiplatform virtual laboratory for engineering education, Remote Engineering and Virtual Instrumentation (REV), 2012 9th International Conference on, 2012, Page(s): 1-6